

Jefferies 2023 Industrials Conference

September 7, 2023

Steve Blanco President & COO



One Mission. One Passion. One Purpose.

Safe Harbor



This presentation may contain (and verbal statements made by MSA® Safety Incorporated ("MSA Safety") may contain) "forward-looking statements" within the meaning of the Private Securities Litigation Reform Act of 1995. These statements relate to future events or our future financial performance and involve various assumptions, known and unknown risks, uncertainties and other factors that may cause our actual results, levels of activity, performance or achievements to be materially different from any future results, levels of activity, performance or achievements expressed or implied by these forward-looking statements. These risks and other factors include, but are not limited to, statements in this presentation regarding our expectations with respect to the consequences of the transactions described herein and elsewhere in this presentation. In some cases, you can identify forward-looking statements by words such as "may," "will," "should," "expects," "intends," "plans," "anticipates," "believes," "estimates," "predicts," "potential" or other comparable words. Actual results, performance or outcomes may differ materially from those expressed or implied by these forward-looking statements and may not align with historical performance and events due to a number of factors, including those discussed in the sections of our annual report on Form 10-K entitled "Cautionary Statement Regarding Forward-Looking" Statements" and "Risk Factors," and those discussed in our Form 10-Q quarterly reports filed after such annual report. Although we believe that the expectations reflected in the forward-looking statements are reasonable, we cannot guarantee future results, levels of activity, performance or achievements, and caution should be exercised against placing undue reliance upon such statements. We are under no duty to update publicly any of the forward-looking statements after the date of this presentation, whether as a result of new information, future events or otherwise, except as required by law.

In this presentation certain non-GAAP financial measures may be used. Please see our Investor Relations website at investors.msasafety.com for a reconciliation to the appropriate GAAP measure.

MSA Safety (NYSE: MSA) Snapshot



Leading global safety technology company with proven track record of value creation

Driven by Our Mission, Vision, & Values

Key Statistics(1)

Our Mission

 That men and women may work in safety and that they, their families, and their communities may live in health throughout the world

Our Vision

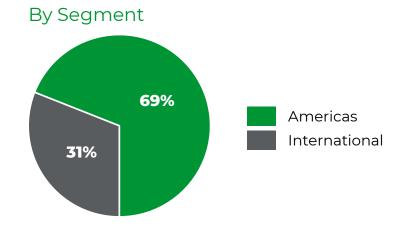
- To be the world's leading provider of safety solutions that protect workers when life is on the line
- We pursue this vision with an unsurpassed commitment to integrity, customer service, and product innovation that creates exceptional value for all MSA stakeholders

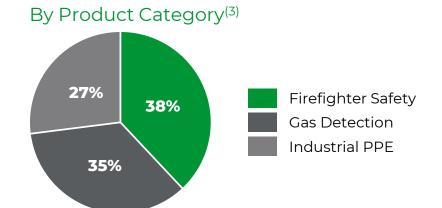
Our Values

- Embracing change and encouraging innovation in a culture of safety
 - Integrity
 - Customer focus
 - Diversity & Inclusion
 - Engagement
 - Innovation & Change
 - Speed & Agility
 - Teamwork



Net Sales(1)





Purpose-led Company Driven by Our Mission of Safety



Committed to advancing our ESG strategy

- In Q1 2023, set a 1.5° Celsius Carbon Reduction Target, with plans to reduce our scope one and two emissions by 42% by 2030
- Named to Newsweek's Most Responsible Companies list for 2nd consecutive year
- Recognized with numerous top workplace and environmental stewardship awards
- ~38,000 people trained through safety education programs in 2022
- 30% Board diversity and 36% diversity among executive leaders

Sustainability Pillars Our Products Our People Our Planet Governance, Values and Risk







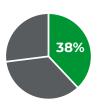


Leader in Safety Technologies and Solutions



Strong position across innovative product portfolio and diversified markets

Firefighter Safety



SCBA & Connected Firefighter

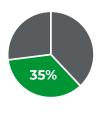


Protective Apparel & Helmets



- Connected ecosystem to help protect firefighters
- Leading products across SCBA, protective apparel and helmets
- Driving innovative customer solutions through new products and services, including LUNAR and FireGrid

Gas Detection





Fixed Gas & Flame Detection

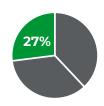


Portable Gas Detection



- · Connected instrumentation to protect workers and enhance site safety and operational efficiency
- Leading positions in fixed & portable gas detection
- Expanded portfolio with Bacharach, a leader in refrigerant emission detection and reduction

Industrial PPE



Industrial Head Protection



Fall Protection



- Sophisticated solutions to enhance worker safety and worksite productivity
- Large, global installed base with leading share in industrial head protection and strong position in fall protection

Well-aligned with Long-term Trends



Positions MSA to grow faster and less cyclically than GDP through economic cycles



Increasing Safety Regulations

Global development and increased enforcement of safety standards



Global ESG Focus

ESG investing + demand for social responsibility is driving heightened focus on worker safety and well-being



Safety Has Good ROI for Customers

\$1 invested in injury prevention returns at least \$3⁽¹⁾



High Cost of Non-Compliance

OSHA fine in 2022 for repeat violations increased 6% from 2021⁽²⁾



Firefighter Health & Wellness

Industry moving toward second set of turnout gear and physiological monitoring⁽³⁾



Firefighter Fleet Management

Technology is driving automated asset mgmt., reduces burden of manual processes for equipment tracking and inspection



Falls from Height are Leading OSHA Violation

9% of all disability claims are related to falls from height, costing employers more than \$5B annually⁽⁴⁾



Growth of Connected Worker Solutions Market

A 2021 Polaris research report projects the market for connected safety will be ~\$24B by 2029⁽⁵⁾



Future of Industrial Worksites

~80%+ of industrial worksites are using or interested in IoT devices for safety, quality, and other key processes⁽⁵⁾



Productivity Solutions

Connected worker implementation shown to reduce operational spend by 8% + improving safety outcomes⁽⁶⁾

Disciplined Execution Drives Value



Executing to deliver above-market shareholder returns

Resilient Organic Growth

Steady demand for safety equipment, augmented by innovative products, technologies and strategic pricing

~35% Sales Vitality

% of sales from products developed and launched in past five years

Operational Excellence

Incremental margin enhancement through productivity programs and cost discipline

> **30% – 40%** Incremental margins target



Strategic Acquisitions

\$400M+ invested in M&A over past 4 years to enhance market position, expand TAM and drive growth







Strong Balance Sheet

Investment grade metrics and efficient cash generation supports balance sheet strength and balanced capital allocation

1.7x

Net Debt to Adj. EBITDA⁽¹⁾

50+

Consecutive years of dividend increases

(1) As of June 30, 2023. Jefferies 2023 Industrials Conference | 7

Business Update



Strong first half of 2023; raised full year sales growth outlook to low double digits

Q2 2023 Highlights

- 20% growth, strong incremental margins and robust cash generation
- Broad-based growth distributed across product categories, geographies and price/volume
- Balanced order pace in 1H 2023; backlog remains elevated
- Healthy margin expansion due to volume, productivity and price/cost management
- Robust cash FCF generation and strong balance sheet with 1.7x net leverage

Near-term Outlook

- Continued strength in organic growth supported by demand for safety products and solutions
- Successful commercial and operational execution
- End markets healthy; keeping a close eye on macroeconomic conditions across our markets
- Supply chain improving, but constraints continue



Key Takeaways



Committed to driving superior returns for shareholders



Mission-driven culture and unwavering commitment to the safety of our customers and our employees



Reliable, diversified base business drives organic growth and margin expansion opportunities across cycles



Reinvestment in innovation and technology, including strategic M&A, enables leading positions in attractive end markets



Strong balance sheet supports growth investments and increased return of capital to shareholders while deleveraging





The Safety Company

One Mission. One Passion. One Purpose.